LKAD019D-C



Class P SELV TYPE HL (RoHS



Features

Output: Constant Current

Range: 350mA-700mA @ 20-42Vdc / 650mA-1200mA@10-22V

(fixed & preset by factory)

PFC design: Built-in active PFC function

Efficiency: Up to 84%

Protections: Short circuit/ over load/ over temperature

Heat dissipation: Cooling by free air convection

Waterproof Performance: For dry, damp, wet locations

Dimming function: 0-10V dimming: 0-10V/1-10V/Potentiometer/10V PWM 4 in 1

Dimming Range: 0-100%

Application: Suitable for LED lighting and moving sign applications

Warranty: 5 years warranty

Specification

Model:		LKAD019DC120020C	LKAD019DC070042C				
Certificate		CUL,CE,Rosh,					
Output	DC Voltage	10-20V 20-42V					
	Voltage Tolerance	±0.5V					
	Voltage Regulation	±0.5%					
	Rated current	1200mA 700mA					
	Rated power	24W	29.4W				
	Load Regulation	±2%	±1%				
	Voltage Range	120-277VAC					
	Frequency Range	50/60hz					
	Power Factor(Typ.) @full load	0.98@120VAC	0.995@100VAC				
Innut	THD(Typ.) @ full load	<15%@120VAC & 277VAC					
Input	Efficiency(Typ.) @ full load	≥84.78%@120VAC	≥84.7%@100VAC				
	AC Current (Max.)	0.58A					
	Inrush Current (Typ.)	15A, 50%, 1.4ms @120VAC 65A, 50%, 1.4ms @277VAC					
	Leakage current	<0.5mA					
	Short Circuit	shut down o/p voltage, re-power on to recover after fault condition removed					
Protection	Over Load	≤120% constant current limiting, auto-recovery after fault condition removed					
	Over temperature	100℃±10℃ shut down o/p voltage, automatically recover after cooling					
	Working TEMP.	-40~+60°C (see below derating curve)					
	Working Humidity	20 - 95%RH non-condensing					
Environment	Storage TEM.,Humidity	-40 - +80 ℃,10 - 95% RH non-condensing					
	TEMP.coefficient	±0.03%/℃(0 - 50℃)					
	Vibration	10~500Hz, 5G 12min./1 cycle, period for 72min. each along X,Y,Z axes					
	Safety standards	UL8750 , CAN/CSA-C22.2 No.250.13					
Safety & EMC	Withstand voltage	I/P-O/P: 1.8KVAC I/P-FG: 1.8KVAC O/P-FG1.8KVAC					
	Isolation resistance	I/P-O/P: 100MΩ/ 500VDC/ 25°C/ 70% RH					
	EMC Emission	FCC 47 CFR Part 15 ,Subpart B					
Others	Net Weight						
	Dimension	88 * 37* 24mm(L*W*H)					
	Packing	Cartons					
Notes	 All parameters NOT specially mentioned are measured at 120VAC input, rated load and 25 ^oC of ambient temperature. Tolerance: includes set up tolerance and load regulation. 						

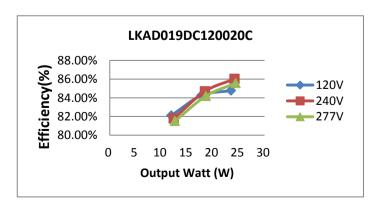


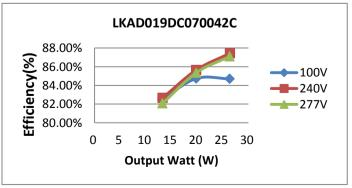
Electrical Characteristics

Model: LKAD019DC120020C							
Input voltage (Vac)	Input Current (mA)	Input Power (W)	Power Factor	Output Voltage (Vdc)	Output Current (MA)	Output Power (W)	Efficiency (%)
120	235.00	27.72	0.980	20.00	1175	23.50	84.78%
	177.10	21.08	0.987	15.00	1184	17.76	84.25%
	122.60	14.53	0.982	10.00	1193	11.93	82.11%
	118.90	28.11	0.980	20.00	1209	24.18	86.02%
240	93.48	21.75	0.964	15.00	1228	18.42	84.69%
	69.40	15.16	0.918	10.00	1240	12.40	81.79%
	107.30	28.51	0.962	20.00	1220	24.40	85.58%
277	85.95	22.11	0.931	15.00	1241	18.62	84.19%
	64.77	15.47	0.860	10.00	1261	12.61	81.51%

Model: LKAI	0019DC070042	2 C					
Input voltage (Vac)	Input Current (mA)	Input Power (W)	Power Factor	Output Voltage (Vdc)	Output Current (MA)	Output Power (W)	Efficiency (%)
100	155.70	16.02	0.995	20.00	661	13.22	82.52%
	230.50	23.40	0.997	30.00	661	19.83	84.74%
	305.80	31.12	0.997	40.00	659	26.36	84.70%
240	71.15	16.04	0.938	20.00	663	13.26	82.67%
	99.87	23.15	0.964	30.00	661	19.83	85.66%
	128.90	30.19	0.973	40.00	660	26.40	87.45%
277	66.75	16.13	0.917	20.00	662	13.24	82.08%
	92.17	23.23	0.953	30.00	661	19.83	85.36%
	118.90	30.26	0.966	40.00	659	26.36	87.11%

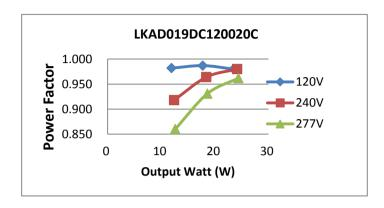
Efficiency Curve (efficiency vs ouput watt)

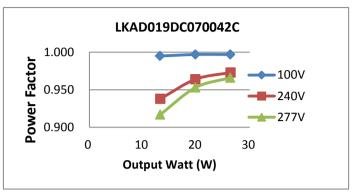




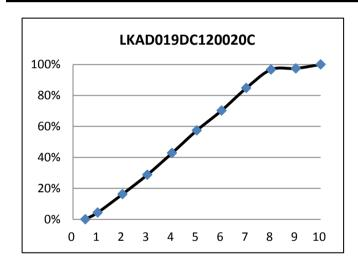


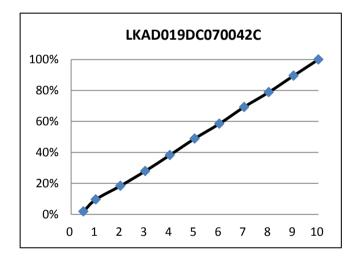
Power Factor Curve



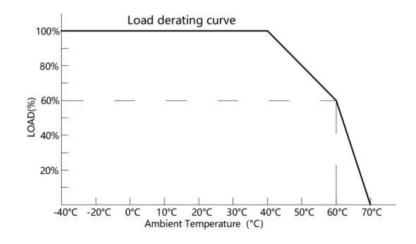


0-10V Dimming Curve



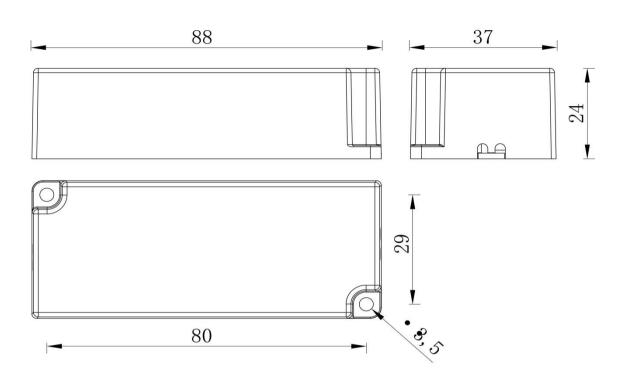


Derating Curve (output load vs TEMP.)

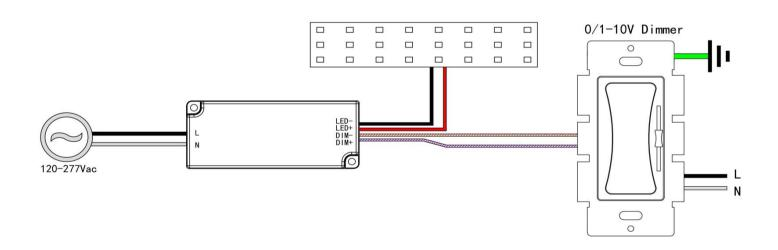




Installation Dimension



Wiring Diagram



- 1. Input cable 2*18AWG, Black cable to L, and White cable to N of Mains AC.
- 2. Output cable 2*18AWG, Red cable (+) to LED Positive side (+), Black cable (-) to LED Negative side (-).
- 3. Dimming cable 2*22AWG, Purple cable DIM (+) to 0/1-10V dimmer signal (+), Pink cable DIM (-) to 0/1-10V dimmer signal (-)
- 4. Please make sure your connect these correctly otherwise your product will not function correctly and could be damaged

Dimming Operation

Working well with most EU and US brands of 0/1-10V dimmers, 10V PWM dimmers or dimming system as well as potentiometer dimming system.

Notices

- 1. This driver should be installed by qualified and professional person.
- 2. Please make sure the driver is installed with adequate ventilation around it to allow for heat dissipation.
- 3. Ensure that wiring is correct before test in order to avoid light and power supply damage.
- 4. If driver Cannot work normally, don't maintain privately.

If still have any questions, please contact us directly